PPTP VPN Instructions for Windows XP

1. ➔ Open the **ECU_PPTP_VPN_XP** installation file by clicking here

2. ➔ Click **Yes**

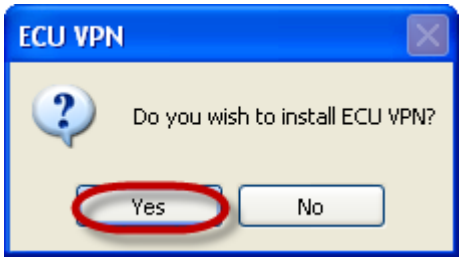

3. ➔ Tick **Add a shortcut on the desktop**
➔ Click **OK**

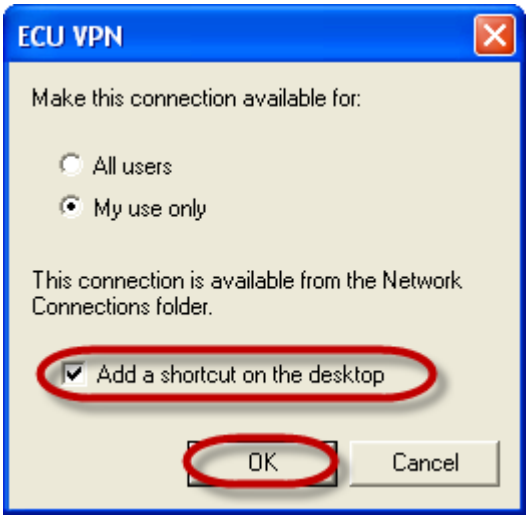
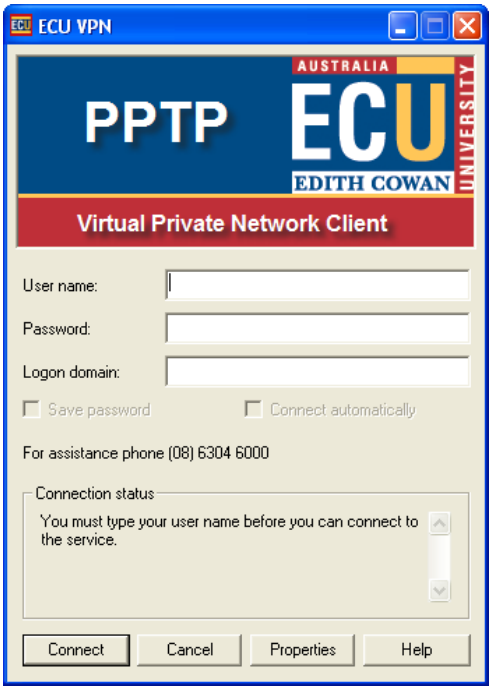
4. ➔ Enter your **User name** and **password** into the appropriate fields.
➔ Leave Logon domain blank.
➔ Click **Connect**